

FIELD STRENGTH METERS & SPECTRUM ANALYZERS

BROADCAST, CABLE, SATELLITE, IPTV, OPTICAL AND WIFI















EASY OPERATION

Hybrid user interface (touch + keyboard)



HEVC H.265

High Efficiency Video Codec



WIFI ANALYZER

Dual display: SPECTRUM and DATA



WIDEBAND LNB

Extended SAT band on a single SPAN





HEVC H.265 decoding

High efficiency Video Codec

RANGERNeo covers from 5 to 2500 MHz and includes HEVC decoding. On top of that, the **RANGER**Neo 4 features a 4K decoder displaying UHD services. The rest of **RANGER**Neo models feature the "4K frame grabber" tool which decodes UHD video frames and displays them in a slideshow mode.



ULTRA FAST SPECTRUM




TRIPLE SPLIT DISPLAY



LIGHT WEIGHT (< 3 kg)



SMART BATTERY CONTROL



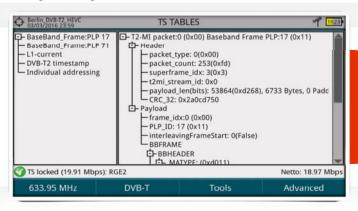


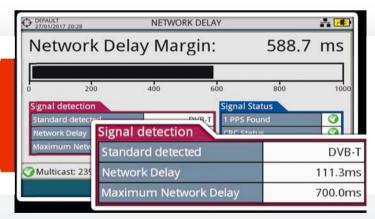


For broadcasters

Network delay margin 🌣

Network planners determine what time instant transmitters should use to broadcast the transport stream bits. They all have to do it at a precise given time, e.g. 700 ms in the picture. The difference between the network delay and the required transmission time (700 ms in the example) is called the "network delay margin" and it will be different depending on the specific transmitter location. The lower the 'network delay margin' the higher the chances of that particular transmitter missing the assigned transmission time.





Receiving and analyzing T2-MI signals o

T2-MI is the modulator interface signal used in the 2nd generation digital terrestrial television broadcasting system. It is physically transported to the TV towers using IP or RF and it is accessible via network devices in the form of ASI or IP signals.

RANGERNeo can receive a T2-MI signal via RF, ASI and IP, in which case it can perform transport quality measurements, T2-MI packet analysis and PSI extraction from each PLP.

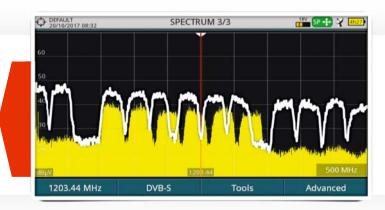




Professional spectrum analyzer

Reference traces

Freeze the spectrum graph and compare it with the running trace. Save that information and use it to identify satellites based on their spectrum footprint.

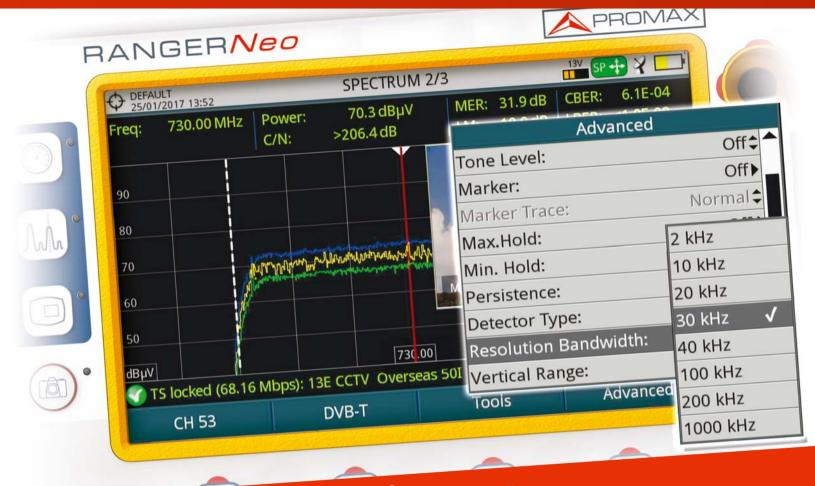




Triple split display

Up to 9 different ways to combine TV, measurement and spectrum modes.

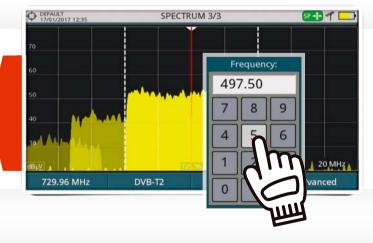


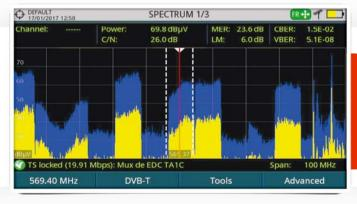


High resolution filters *

Touch screen

Place the marker on any channel and move the trace using your finger. Enter frequencies or file names using the soft keypad.





MIN and MAX hold

Display them separately or simultaneously along with the current spectrum trace.

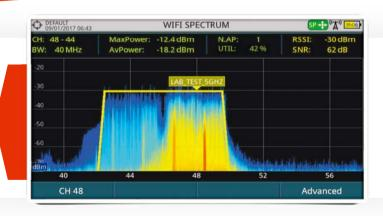


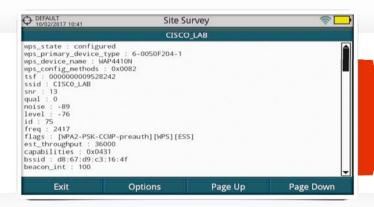


2.4 & 5.7 GHz WiFi analyzer 👁

Simultaneous real spectrum analyzer information + WiFi access point data

WiFi signals can be disturbed by interference from other WiFi stations, for example other access points, but also from non-WiFi signals such as wireless CCTV cameras or a microwave oven. **RANGER***Neo* can display real spectrum analyzer information and access point data simultaneously.





Access point information

RANGERNeo shows convenient information from the access points such as SSID, RSSI, SNR, security information, etc. It also indicates the number of access points per channel and offers you guidance regarding the level of occupancy of a specific channel.









webControl

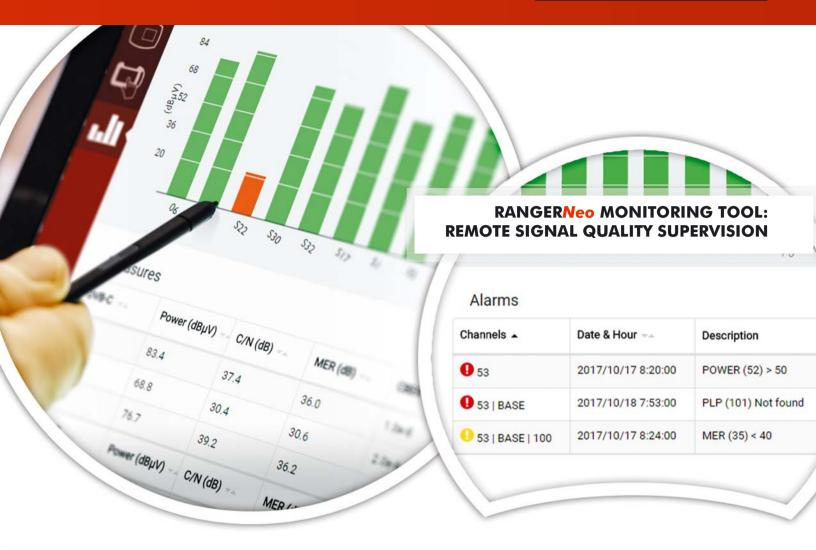
The **RANGER***Neo* internal *webControl* offers four main areas: Spectrum analyzer, TV Parameters, Remote console and Monitoring mode.

The Spectrum analyzer area shows us the spectrum trace, and all measurements for the RF channel being tuned, while we can modify reference level, span, channel/frequency and channel plan used.

The TV parameter area offers relevant metadata identifying the network (NID), (ONID), TS, Service, LCN, etc. along with the video slideshow of one of the services in the selected channel.







RANGER*Neo* Console

Complete control over your field strength meter from anywhere in the world and with no additional software installation required. A virtual platform that gives you access to all of the analyzer features.





Video / Audio Streaming

It is now possible to stream the Transport Stream after channel demodulation either over a private LAN or over the Internet, as a unicast (UDP) stream. The service as seen on the analyzer screen can be streamed as a SPTS over IP, or as a full TS containing all services for the channel being tuned.

The same feature can be used for other streams received over IP or previously recorded, instead of coming from an RF source.





PROWATCH Neo

PROWATCH *Neo* is our response to the need for remote, permanent, 24/7 signal monitoring operations. It is embedded in a 19" 1U rack case and it allows you to do everything you can do with the portable analyzers but remotely. It is also possible to connect it to a keyboard and monitor using USB and HDMI interfaces.



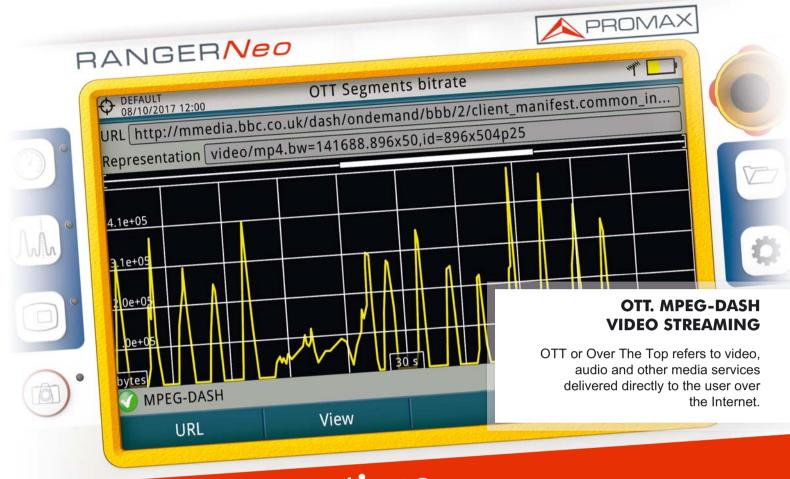


Professional monitoring system

PROWATCH Neo is a professional monitoring system based in the **RANGER Neo** technology allowing users to perform:

- Live transport stream and service recording.
- Service IP streaming.
- · Alarm generation.
- · Service quality and alarm statistics.

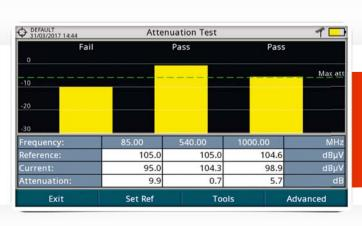




Many useful functions

Merogram and Spectrogram ○

These functions have been developed to allow an early detection of intermittent impairments that may occur in very short periods of time and can not be monitored otherwise.

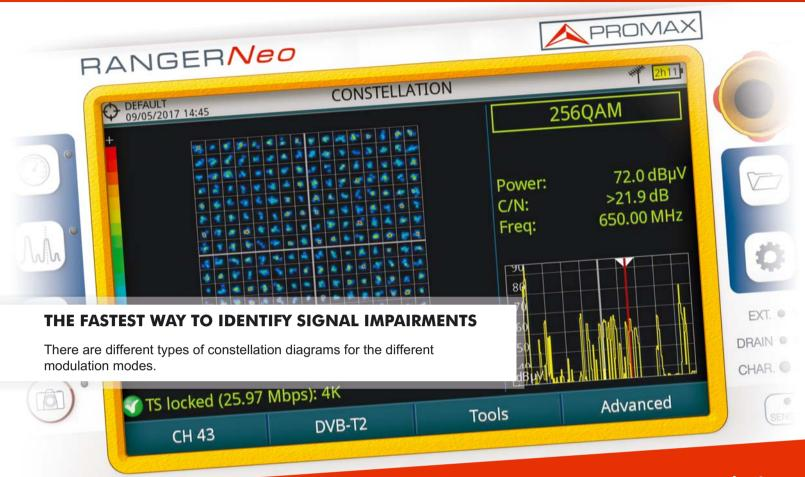


Min: 5.8 dB Max: 37.3 dB Average MER Min: 25.7 dB Average MER Min: 25.7 dB Channel: Power: 77.9 dBµV MER: 27.1 dB CBER: 5.4E-04 VBER: <1.0E-07 Power Min: >93.0 dBµV Max: 77.9 dBµV Max: 77.9 dBµV Max: 77.9 dBµV Max: >93.1 dBµV C/N Min: 30.6 dB Max: 30.9 dB Max: 30.9 dB Span: 50 MHz

Attenuation test

Test the frequency response of your installation using RP-050, RP-080, RP-110B signal generators.



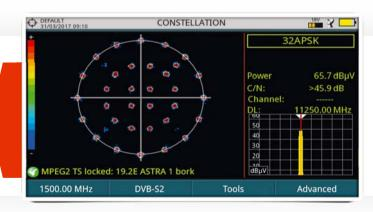


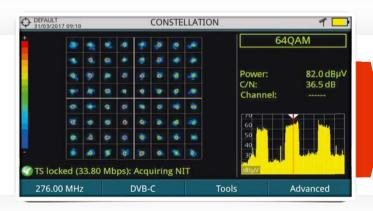
Constellation diagram

Detecting signal impairments at a glance

16/32 APSK, 8PSK and QPSK constellation

In the case of an ideal transmission channel, free of noise and interferences, all symbols are recognized by the demodulator without errors. In this case, they are represented in the constellation diagram as well defined points hitting in the same area and forming a clear dot.



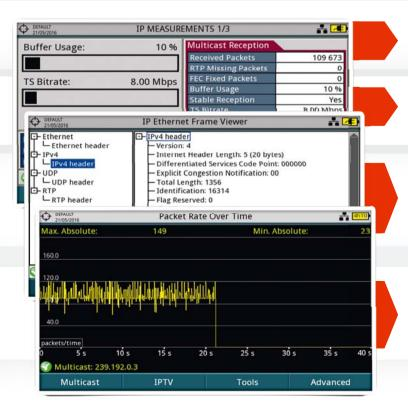


16. 32. 64. 128. 256 OAM O

Every modulation type is represented differently. A ITU J.83 Annex B 16QAM signal is represented on the screen by a total of 16 different zones, and a DVB-C 64QAM is represented on the screen by a total of 64 different zones and so on.







Network bitrate

The network bitrate gives you an indication of the network load and possibility of overload.

Multicast Media Delivery Index and FEC

A key quality measurement formed by the Delay Factor and the Media Loss Rate. FEC measurements are also available.

IP Ethernet frame viewer

IP Ethernet frame viewer captures a multicast packet displaying all its frame details, for example Time-To-Live (TTL), all fields of RTP protocol, etc. It is very helpful to study IPTV signalisation problems.

PING, Trace, Average packet delay and IPDV

They are very useful to identify the reasons for communication problems, anything from complete service interruptions to uncontrolled delays which can be as important in terms of service performance.



WIDEBAND LNB COMPATIBLE

Wideband LNBs deliver the entire vertical and horizontal satellite polarities (low and high band together) using two separate RF cables and an extended IF frequency range from 290 to 2,340 MHz. **Is your analyzer ready?**



Advanced satellite technology

Beacon-flyaways, SNG and VSAT ❖

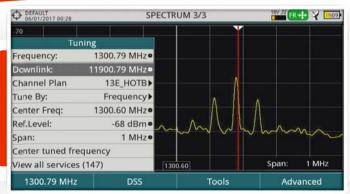
Satellite BEACON signals can be clearly seen thanks to the 1 MHz SPAN and 10 kHz resolution filters.

Having the proper resolution filters is critical in some applications, **RANGER**Neo includes a very narrow 2 kHz filter available in terrestrial TV band.



VCM / ACM modulation schemes

VCM / ACM (Variable/Adaptative Coding and Modulation) allow changing the modulation parameters used in the same RF channel over time.



IRG descriptor identification

The IRG descriptor is an embedded code that is added to video links containing contact info, GPS coordinates, etc from the source signal to allow a quick troubleshoot of interferences in scenarios such as live transmissions of sports events.

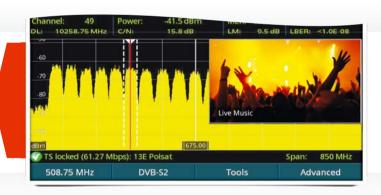
E QPSK CK= 1/2 PILO IS=ON FRAME=
e QPSK CR=2/3 PILOTS=ON FRAME=
e QPSK CR=3/4 PILOTS=ON FRAME=
e QPSK CR=4/5 PILOTS=ON FRAME=
e QPSK CR=5/6 PILOTS=ON FRAME=
e 8PSK CR=3/5 PILOTS=ON FRAME=
e 8PSK CR=2/3 PILOTS=ON FRAME=
e 32APSK CR=3/4 PILOTS=ON FRAM

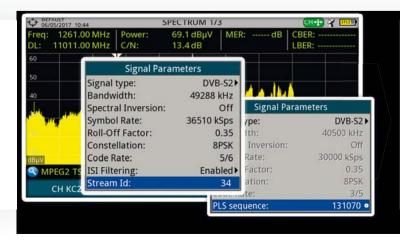




dCSS LNBs

Digital Channel Stacking Switch LNB can support several users on a single cable distribution system by allocating specific user bands for each of them. It is not possible to work with this type of LNB unless your field strength meter communicates using EN50494 (SATCR, UNICABLE) and EN50607 (dCSS, JESS, UNICABLE II) standard protocols.






PLS - Physical Layer Scrambling

The PLS index is a number generated by the broadcaster that must be properly decoded by the customer so that demodulation is possible. **RANGER***Neo* can also work with this type of signals.

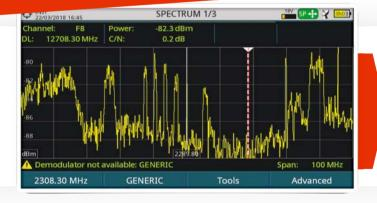
DVB-S2 multistream

Advanced modulation techniques combine several independent transport streams into one single RF carrier. Selecting a specific TS is easy with your **RANGER**Neo using the ISI Filtering function.



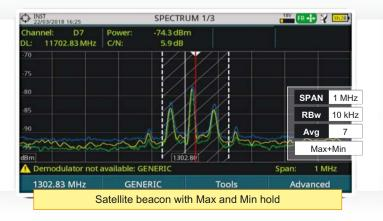


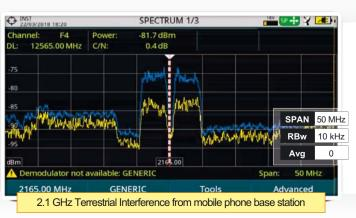
Advanced satellite technology



L-band spectrum analyzer ⊙

RANGER *Neo* are more than just spectrum analyzers. They are truly multifunctional including characteristics such as 10 kHz to 1 MHz resolution bandwidths, high frequency accuracy, screen capture functionality, datalogger and 24/7 signal monitoring, spectrogram, remote control via webserver and SNMP, all in one box.









If you need 24/7 monitoring...

The **RANGER Neo** spectrum analyzers will help you identify signal impairments locally or remotely. They will offer you remote control, webserver, SNMP compatibility, video streaming capabilities or the possibility to set up alarms for automatic monitoring applications.

Specifications


- Frequency range: 5 to 2,500 MHz
- Input range: -90 dBm to +20 dBm (approx. 20 dBμV 130 dBμV)
- Resolution filters: 10 / 20 / 30 / 40 / 100 / 200 kHz, 1 MHz
- Span range: Full span, 1500, 1265, 850, 500, 250, 200, 100, 50, 20, 10, 2, 1 MHz
- Fast sweep time: 70 ms depending on span/RBW
- Amplitude sensitivity: 1, 2, 5, 10 dB/DIV
- Advanced features: Markers, Max/Min hold, Persistence, Trace averaging, RMS/PEAK, SAT IRG descriptor
- LNA/LNB power: 5/13/15/18 VDC, 22 kHz, DiSEqC, SATCR, dCSS
- Remote control: Ethernet port, webserver, SNMP
- Display: 7" touch screen colour TFT
- Battery time: More than 4 hours
- Size & Weight: 290 x 185 x 95 mm, 2.2 kgr (approx. 5 lbs)

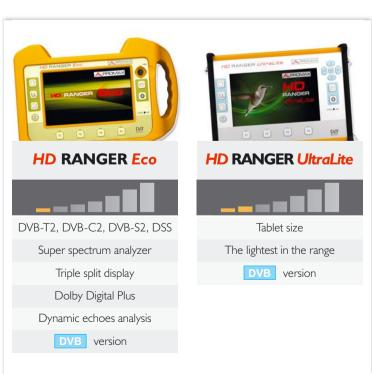
Applications

- Teleport 24/7 monitoring
- SNG, VSAT, Flyaway antenna alignment
- SOTM Terminals (Satcom On-The-Move)
- Government and military SATCOM
- Oil rig & maritime satellite communications
- Beacon, TT&C (Telemetry, Tracking, and Command) signal location and monitoring
- Satellite, TV, CATV entertainment systems
- · VSAT system on-site and remote commissioning
- OB van antenna alignment and signal monitoring



RANGERNeo TV ANALYZERS











Please note *HD* RANGER *Eco* and *HD* RANGER *UltraLite* do not belong to RANGERNeo series.







RANGER Neo 2



IPTV analyzer

High resolution filters

TS-ASI input and output

Common Interface slot

Transport Stream recorder and player

Transport Stream analyzer

DVB ISDB-T ATSC versions



RANGER Neo 3



Network Delay Margin (DVB)

T2-MI analysis

GPS for drive test measurements

DAB/DAB+ digital radio


DVB ISDB-T version



4K decoder

DVB ISDB-T version





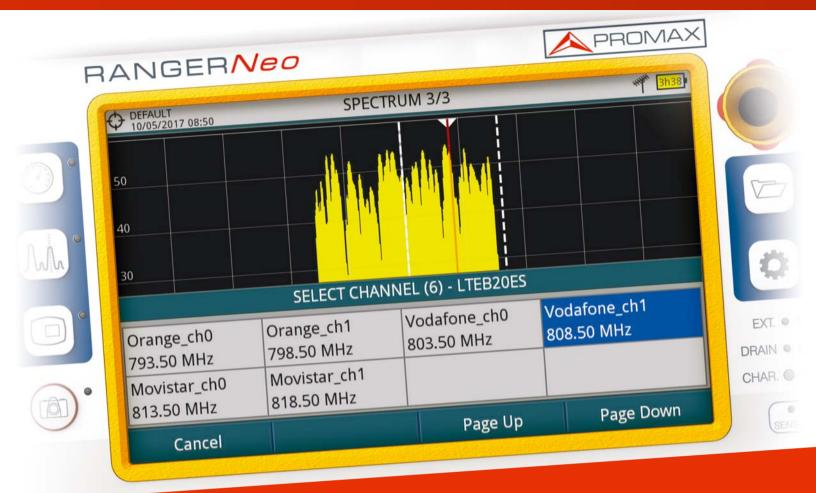
LTE interference on CATV networks

Some of the bands allocated to LTE are near or inside former television bands. For example band 20 (uplink 832-862 MHz; downlink 791-821 MHz). The **RANGERNeo** has special functions to help installers determine the level of activity in those bands and therefore anticipate potential interference problems

Downlink and Uplink interference

Downlink interference comes from the mobile phone base stations which are placed at fixed locations and are always on. This is not the case of Uplink interference which comes from the handheld devices and therefore it can be a lot more difficult to locate and mitigate.



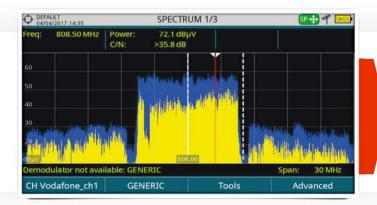


LTE Signals

LTE signals and channel repack

The use of Smartphones is widely spread all over the world. In order to meet user demand for bandwidth, mobile phone operators need to expand their networks, use more efficient transmission standards (LTE) and use part of the bandwidth historically assigned to TV broadcast services (channel repack in the US or digital dividend in Europe).

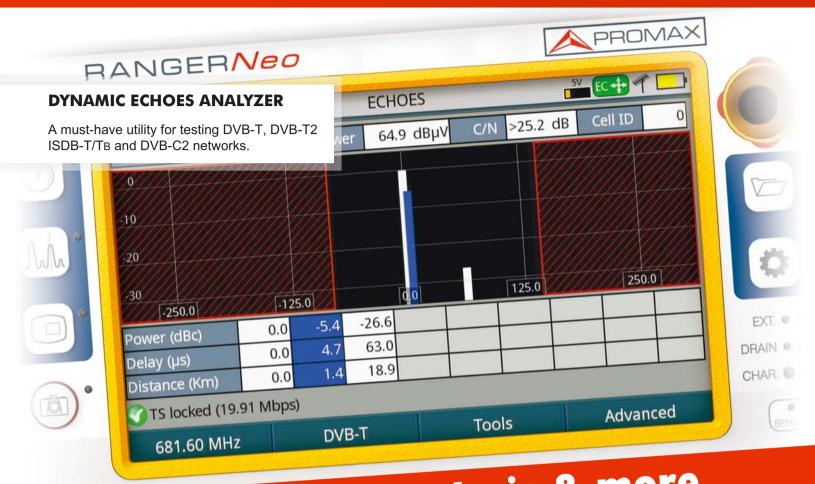




M2M Machine to Machine applications

Besides LTE interference measurements there is also an increasing need to look at the LTE signals themselves. This function can also be useful for Machine to Machine applications (electric car charging station, vending machine, wireless credit card reader...). One of the first problems you encounter is to make sure there is good signal coverage from the operator the system is working with.



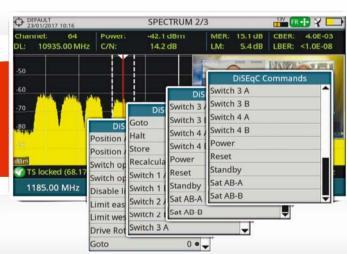


Dynamic echoes analysis & more

Diseqc commands

Elementary DiSEqC commands are available from a drop-down list. They can be combined to form macros which can also be associated to a channel table.

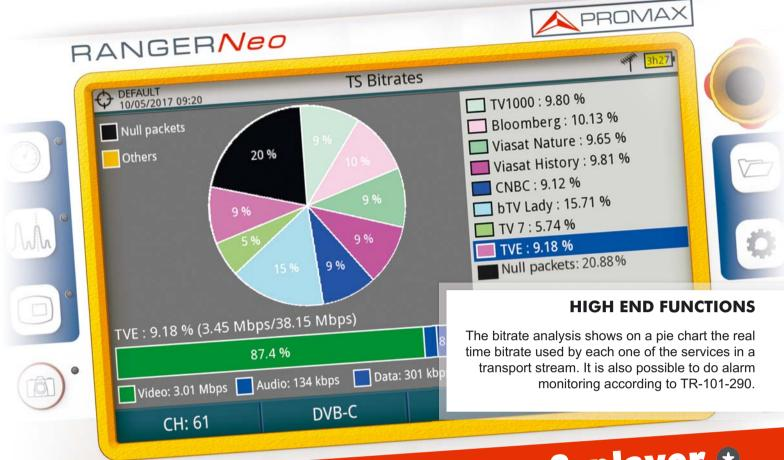




Digital services database

RANGERNeo builds a list of the TV and RADIO services detected as it tunes the different digital channels. Besides tuning by frequency and channel It is then possible to select a specific service from the list.

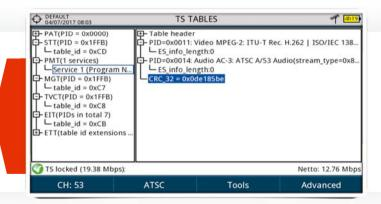




Transport stream analyzer & player *

Table analysis o

This function shows every detail of the transport stream tables in real time on a tree diagram. This is an outstanding function which is normally only available in more expensive equipment. It is possible to navigate through the tree branches using the joystick or the touch screen functionality.

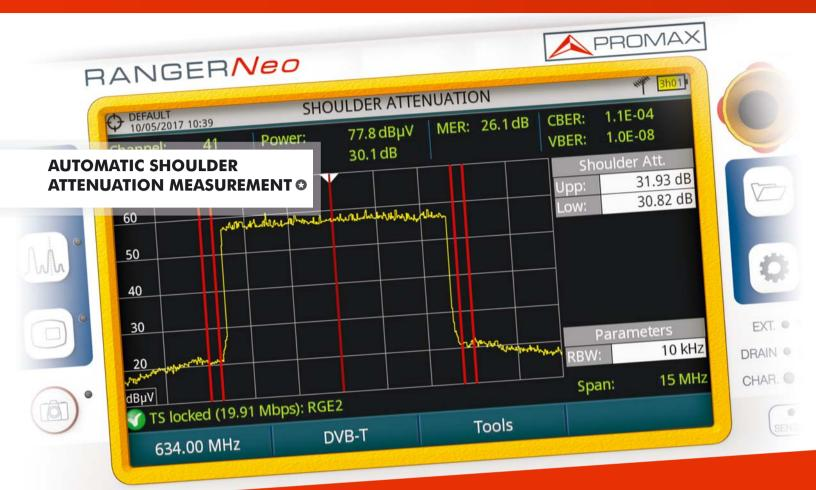




Record, analyze, decode and copy a Transport stream [©]

A function available for **RANGER**Neo that enables the instrument to record the received TS in real time onto a a USB pendrive or on its internal memory. The recorded TS can also be decoded or analyzed.



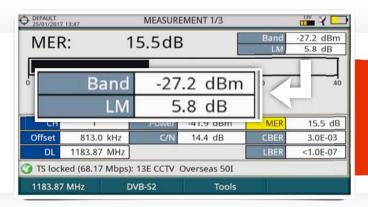


Productivity tools

StealthID

The **RANGER**Neo StealthID function automatically identifies the required demodulation settings while tuning so that you don't need any previous information about the signal.

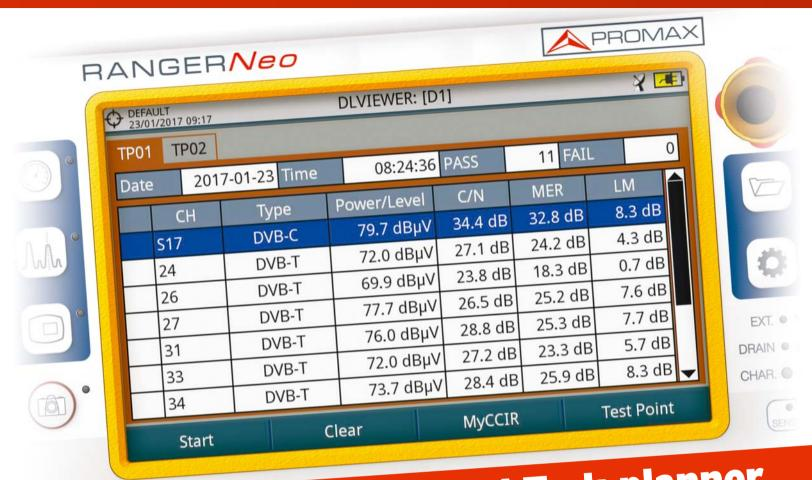




Full band power

The measurement of full band power is very useful to understand how much energy is available in total at the test point.

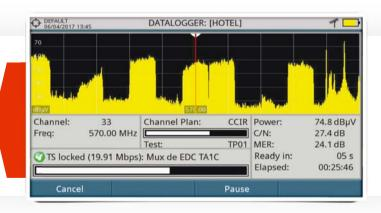




Powerful datalogger and Task planner

Datalogger and Test&Go

The datalogger can perform channel power, carrier/noise, BER, MER... measurements automatically. It can also save information from the NIT table such as the network name or even the SID and names of the services in the mux under test. All this information is saved inside the meter and it can be downloaded to a USB memory or to a PC for further processing later on.





Task planner

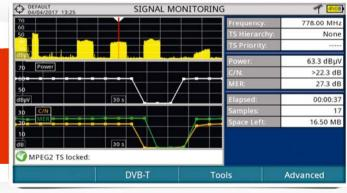
This function allows to set-up a task list, both for screen capture or Datalogger acquisition, selecting when to start, a repetition rate and the number of times the selected task must be performed. The equipment can be switched off after setting all parameters and will itself wake-up, at the required time, to perform the planned tasks.





Coverage analysis and GPS

This option turns the **RANGER**Neo into the perfect tool to perform signal coverage "drive test" analysis functions. It can capture different kind of measurements embedding time/date and geographic coordinates information.





Creating reports

All this information is saved automatically to either the internal meter's memory or to an external USB memory and can be transferred to a PC computer using a universal XML format. Once on the PC the data can be processed and presented in different ways among which overlaying the values on a map is the most interesting.









RUN YOUR COVERAGE ANALYSIS OVER ONE OR MULTIPLE RF CHANNELS SIMULTANEOUSLY

Once the drive test is completed, plot the coverage measurements overlayed in Google Earth (KML format), and generate the resulting reports in Excel and CSV formats.

Total distance: 1263 m (0.8 mi)

OD/MM/YYYY, HH:MM:SS)

42.2









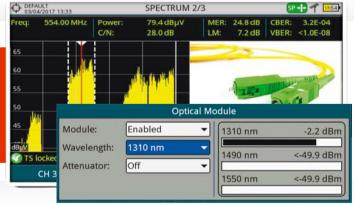


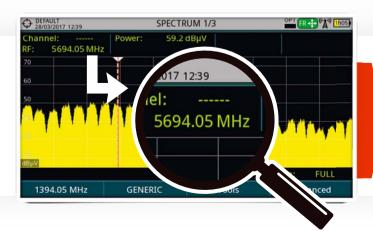




Selective optical-to-RF converter

RFoG (Radiofrequency-over-Glass), as well as optical TV&SAT distribution, is used more and more by operators because it allows them to benefit from the advantages of fibre optics to compete with FTTH service providers. The RF signal at the converter output can be analyzed, measured and decoded by the meter as one would usually do with any signal over copper wires.





6 GHz RF auxiliary input

The **RANGERNeo** optical fibre option comes along with 6 GHz RF auxiliary input which can be used among other applications for direct connection to wholeband LNB's with 5.45 GHz RF output. This auxiliary input covers three bands:

Band I	From 2150 MHz to 3000 MHz
Band II	From 3400 MHz to 4400 MHz
Band III	From 4400 MHz to 6000 MHz





CATV network analysis

SCAN

CATV installers appreciate very much having a SCAN function on their analyzer for it allows them to check all the channel levels in a graphical way.





TILT

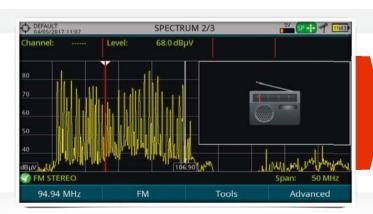
Using pilot generators as a reference, the TILT feature helps us to equalize the CATV network. We can detect as many as 4 pilots along the band from 6 – 999 MHz. The meter will calculate the level difference between the two most distant pilots and the tilt measurement (dB/MHz).





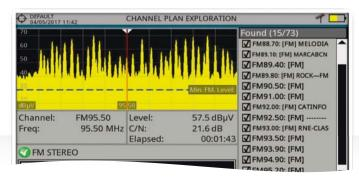
DAB+ digital radio ○

DAB+ is an evolution of DAB (*Digital Audio Broadcast*) that among other differences uses AAC+ audio codec. It also includes Reed-Solomon error correction algorithm which makes it more robust against transmission impairments. **RANGER**Neo DAB option is compatible with both standards.





FM radio receiver and analyzer

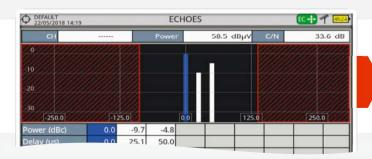






ETI recording

ETI stands for Ensemble Transport Interface and it may be described as the equivalent to the Transport Stream for DAB. It is possible to record ETI on the analyzer so that it can then be copied to an external device for further analysis.



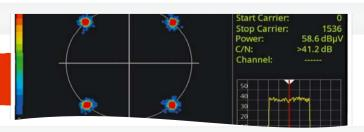
DAB constellation diagram

DAB uses DQPSK modulation and so its constellation diagram shows a cloud of dots clustered around four points.



Dynamic echoes analysis

DAB can also be operated in a Single Frequency Network (SFN) and therefore the dynamic echoes analysis becomes a handy function to have.








Create, save and transfer data

Ethernet connectivity

Ethernet and IP protocols are now the gold standards for remote control applications and **RANGER**Neo offers this functionality. Besides remote control the IP interface can be used to save or retrieve data from a PC, copy channel tables or installation information, dataloggers, screenshots, etc.





More internal memory: Up to 6 GB

There is more data a **RANGER***Neo* can store in the internal memory, dataloggers, screen shots, signal monitoring files, etc. However, it is the transport stream recording what uses up memory faster. Even though the information can be downloaded to a PC or even copied to a *pendrive* in the field, the 6 GB of internal memory in the **RANGER***Neo* are far from negligible.





Field strength measurements

The **RANGER***Neo* can do FSM Field Strength Measurements. The antenna K factor can be entered manually or in the form of a file.





Soft bag and hard case o

A soft carrying bag and a heavy duty transport case are included as standard accessories.







Extended connectivity features •

Transport stream input and output

RANGERNeo can monitor and analyze streams coming out from satellite receivers, transport stream players, multiplexers, etc. Received transport stream signals can also be output to other devices.

Common Interface

The RANGERNeo includes a CI slot to interface with CAM modules available in the market and decode encrypted channels. The use of encryption is widely spread among television operators so this function is very useful.



















HDMI interface

The RANGERNeo includes an HDMI output to interface with other High Definition equipment. It can also be very useful to check proper operation of the client's TV while on a service call. Everything that can be seen on the meter's screen is available through the HDMI.

Video input

A RCA to jack adapter is also included for SD composite video input in all **RANGER***Neo* products.

USB and **Ethernet** connections

The **RANGERNeo** includes USB and Ethernet interfaces. The USB can be used to copy files to memory sticks for example. Remote control and web server functionality are available through the Ethernet port.



SPECIFICATIONS	RANGER Neo Lite	RANGER Neo +	RANGER Neo 2	RANGER Neo 3	RANGER Neo 4					
DIGITAL BROADCAST STANDARDS	DVB-T/T2, DVB-T2 lite DVB-C/C2 DVB-S/S2 DVB-S2 Multistream ISDB-T/T _B DSS, ACM / VCM / CCM	Also includes: DAB, DAB+ (opcional)	Also includes:	includes:						
AUDIO CODECS	MPEG-1, MPEG-2, AAC,	MPEG-1, MPEG-2, AAC, HE-AAC, Dolby Digital, Dolby Digital Plus								
VIDEO CODECS	MPEG-2, MPEG-4 / H.264	MPEG-2, MPEG-4 / H.264, HEVC / H.265								
INPUTS AND OUTPUTS	- Universal RF input 75 Ω - HDMI output - IP interface for remote co - Analogue Video/Audio in - 2xUSB (Type-A) for data	put	Also includes: - ASI-TS input and output (BNC Female, 75 Ω) - IPTV multicast input (UDP / RTP, RJ45) - Common Interface slot	SI-TS input and output -1 pps input BNC Female, 75 Ω) PTV multicast input JDP / RTP, RJ45)						
FUNCTIONS	- Constellation diagram - LTE ingress test - Dynamic echoes analysis - StealthID (instant identification of tuning parameters)	LTE ingress test - Ultra fast spectrum analyzer Dynamic echoes analysis StealthID (instant identification - 4K Frame grabber - Ultra fast spectrum analyzer - Beacon-Flyaways for SNG y VSAT - Task planner - Wideband LNB								
FUNCIONES ADICIONALES		- Merogram - Spectrogram - Signal monitoring - Remote control (webControl) - MER by carrier - Video/Audio Streaming - SCAN + TILT - Shoulder attenuation	Also includes: - TS recording - TS analysis - IPTV multicast measurement and decoding	Also includes: - Network delay (DVB) - DVB-T2-MI analysis	Also includes: - 4K decoder					
SPECTRUM ANALYZER Frequency Margin Measurement range Span Resolution bandwidths	From 250 - 2500 MHz (Sa From 10 - 130 dBµV	Full / 500 / 200 / 100 / 50 / 20 / 10 MHz 2 kHz (terrestrial)								
MEASUREMENT MODE (please refer to STANDARDS section) Frequency Margin DVB-T COFDM DVB-T2 Base and Lite COFDM DVB-C QAM DVB-C2 COFDM PAL, SECAM and NTSC FM radio DVB-S2 QPSK DVB-S2 QPSK, 8PSK, 16/32APSK DSS QPSK INTERNAL STORAGE	From 5 - 1000 MHz (Terrestrial) From 250 - 2350 MHz (Satellite) Power (35 to 115 dBµV), CBER, VBER, MER, C/N, Link margin Power (35 to 115 dBµV), CBER, C/N, Link margin Power (45 to 115 dBµV), BER, MER, C/N, Link margin Power (45 to 115 dBµV), BER, MER, C/N, Link margin Power (45 to 115 dBµV), CBER, MER, C/N, LBER, BCH ESR, LDP iterations, wrong packets M, N, B, G, I, D, K and L Level measurement Power (35 to 115 dBµV), CBER, MER, C/N, Link Margin Power (35 to 115 dBµV), CBER, LBER, MER, C/N, BCH ESR, Wrong packets, Link Margin Power (35 to 115 dBµV), CBER, VBER, MER, C/N, Link margin 6 GB for measurement protocols, screenshots and transport stream recordings									
PC CONNECTION (via ethernet interface) GENERAL	NetUpdate 4 (free software) + Free and automatic firmware updates + User customised channel plans + Measurement reports and screenshots Hybrid operation: Touch screen (7") or conventional keyboard DiSEqC 2.x generator (DiSEqC 1.2 commands implemented) dCSS / SCD 2 (EN50607) and SATCR/SCD (EN50494)									
BATTERY	> 2h > 4 h (smart battery)									
HARD CASE	Optional Included									

OPTIONS	RANGERNeo +	RANGERNeo 2	RANGERNeo 3	RANGERNeo 4
DAB, DAB+	Available	Available	Included	Included
Advanced DAB/DAB+ analyzer	-	Available	Available	Available
GPS Coverage Analysis	Available	Available	Included	Included
Rack assembly 19" 4U: 482 (W.) x 178 (H.) x 205 (D.) mm	Available	Available	Available	Available
OPM + Optical-to-RF converter + WiFi 5 GHz + LTE 2.6 GHz + 6 GHz RF input	Available	Available	Available	Available
WiFi 5 GHz + LTE 2.6 GHz + 6 GHz RF input	Available	Available	Available	Available

SPECIFICATIONS REFER TO EUROPEAN VERSION



RANGERNeo TV analyzers

A new breed of analyzers for a new world

Included Optional



A	Ориона	RANGER Neo						HD RANGER			
BOB DVB SOB-T ATSC DVB SOB-T ATSC DVB DVB ATSC DVB DVB DVB ATSC DVB DVB DVB ATSC DVB DVB DVB ATSC DVB DVB DVB DVB ATSC DVB DVB DVB ATSC DVB DVB DVB ATSC DVB DVB DVB ATSC DVB ATSC DVB		4	3	2		+		Lite		Ultra Lite	Eco
## HEVC H. 266 decoder + 4K Frame Grabber					ATSC		ATSC		ATSC		DVB
### HEVC H J256 decoder + 4K Frame Grabber	46.1										
MPEG-2 and MPEG-4 H.264 decoder Touch screen Touch screen Wide band LNB Compatibility (wbLNB) 2.4 GHz Wi-Fl analyzer 1.8 GHz LTE 0.7 CTT 0.7 C			1	./		-/	-/	-1	./	_	
Touch screen											1
Wide band LNB Compatibility (wbLNB)						1				· ·	•
2.4 GHz VW-FI analyzer 1.8 GHz LTE V V V V V V V V V V V V V V V V V V V						1					
Service recording		✓	✓	✓	✓	1		✓	✓		
Service recording	1.8 GHz LTE	✓	✓	✓	✓	✓		✓	✓		
HDM output Video/Audio Input Video/Audio	OTT			✓	✓				✓		
Video/Audio input USB inferface Battery time	<u> </u>									✓	
USB interface Battery time 2x Type A						✓					
Resolution filter 100 kHz Resolution filters 200 kHz, 1 MHz V V V V V V V V V	·					✓					
Resolution filter 100 kHz											
Resolution filters 200 kHz, 1 MHz Resolution filters 2, 10, 20, 30, 40 kHz Echoes analysis Constellation diagram WebControl and Video/Audio Streaming Spectrogram V V V V V V V V V V V V V V V V V V V	Battery time	> 4 h	> 4 h	> 4 h	> 4 h	> 4 h	> 4 h	> 2 h	> 2 h	> 2 h	> 2 h
Resolution filters 2, 10, 20, 30, 40 kHz	Resolution filter 100 kHz		✓				✓	✓	✓		✓
Echoes analysis						✓	✓			✓	
Constellation diagram webControl and Video/Audio Streaming Spectrogram Spectrogram V V V V V V Spectrogram DVB-T/T2: Merogram and MER by carrier SCAN + TILT SCAN + TILT IPTV analyzer TS-ASI input and output TS analysis and recording Common Interface (encrypted channels) Shoulder attenuation measurement T2-MI Network delay Margin (DVB) GPS for drive test Signal monitoring DAB/DAB+ digital radio Advanced DAB/DAB+ analyzer OPM + Optical-to-RF + WiFi 5G + LTE 2.6G + 6 G RF input ATSC standard ISDB-T standard DVB-T/T2 standard DVB-T/T2 standard DVB-T/T2 standard DVB-S/S2, DSS and ACM/VCM standards DVB-C2 standard QAM annex B standard PSIP analysis V V V V V V V V V V V V V V V V V V V					✓						
WebControl and Video/Audio Streaming	· · · · · · · · · · · · · · · · · · ·										
Spectrogram	•							✓	✓	✓	✓
DVB-T/T2: Merogram and MER by carrier SCAN + TILT	•										
SCAN + TILT					•		•				
IPTV analyzer					1		1				
TS-ASI input and output TS analysis and recording Common Interface (encrypted channels) Shoulder attenuation measurement T2-MI Network delay Margin (DVB) GPS for drive test Signal monitoring DAB/DAB+ digital radio Advanced DAB/DAB+ analyzer OPM + Optical-to-RF + WiFi 5G + LTE 2.6G + 6 G RF input WiFi 5 GHz + LTE 2.6 GHz + 6 GHz RF input ATSC standard ISDB-T standard DVB-T/T2 standard DVB-T/T2 standard DVB-T/T2 standard DVB-S/S2, DSS and ACM/VCM standards DVB-C standard DVB-C stan	33.4.										
TS analysis and recording Common Interface (encrypted channels) Shoulder attenuation measurement T2-MI V V V V V V V V V V V V V V V V V V V											
Common Interface (encrypted channels) Shoulder attenuation measurement T2-MI Network delay Margin (DVB) GPS for drive test Signal monitoring DAB/DAB+ digital radio Advanced DAB/DAB+ analyzer OPM + Optical-to-RF + WiFi 5G + LTE 2.6G + 6 G RF input WiFi 5 GHz + LTE 2.6 GHz + 6 GHz RF input ATSC standard ISDB-T standard DVB-T/T2 standard DVB-C2 standard DVB-C2 standard QAM annex B standard QAM annex B standard PSIP analysis											
Shoulder attenuation measurement T2-MI											
Network delay Margin (DVB) GPS for drive test Signal monitoring DAB/DAB+ digital radio Advanced DAB/DAB+ analyzer OPM + Optical-to-RF + WiFi 5G + LTE 2.6G + 6 G RF input WiFi 5 GHz + LTE 2.6 GHz + 6 GHz RF input ATSC standard ISDB-T standard DVB-T/T2 standard DVB-T/T2 standard DVB-S/S2, DSS and ACM/VCM standards DVB-C standard DVB-							,				
Network delay Margin (DVB) GPS for drive test Signal monitoring DAB/DAB+ digital radio Advanced DAB/DAB+ analyzer OPM + Optical-to-RF + WiFi 5G + LTE 2.6G + 6 G RF input WiFi 5 GHz + LTE 2.6 GHz + 6 GHz RF input ATSC standard ISDB-T standard DVB-T/T2 standard DVB-T/T2 standard DVB-T/T2 standard DVB-C standard DVB-C standard DVB-C standard QAM annex B standard PSIP analysis				•	✓	•	✓			_	
GPS for drive test Signal monitoring DAB/DAB+ digital radio Advanced DAB/DAB+ analyzer OPM + Optical-to-RF + WiFi 5G + LTE 2.6G + 6 G RF input WiFi 5 GHz + LTE 2.6 GHz + 6 GHz RF input ATSC standard ISDB-T standard ISDB-T standard OVB-T/T2 standard OVB-T/T2 standard DVB-S/S2, DSS and ACM/VCM standards OVB-C standard OVB-C standard OVB-C2 standard OVB-C3 standard OVB-C3 standard OVB-C4 standard OVB-C4 standard OVB-C5 standard OVB-C5 standard OVB-C6 standard OVB-C7 standard	12-1011	•	•								
Signal monitoring											
DAB/DAB+ digital radio Advanced DAB/DAB+ analyzer OPM + Optical-to-RF + WiFi 5G + LTE 2.6G + 6 G RF input WiFi 5 GHz + LTE 2.6 GHz + 6 GHz RF input ATSC standard ISDB-T standard DVB-T/T2 standard DVB-S/S2, DSS and ACM/VCM standards DVB-C standard DVB-C standard OVB-C standard DVB-C2 standard QAM annex B standard PSIP analysis											
Advanced DAB/DAB+ analyzer OPM + Optical-to-RF + WiFi 5G + LTE 2.6G + 6 G RF input WiFi 5 GHz + LTE 2.6 GHz + 6 GHz RF input ATSC standard ISDB-T standard DVB-T/T2 standard DVB-T/T2 standard DVB-S/S2, DSS and ACM/VCM standards DVB-C standard DVB-C standard DVB-C2 standard QAM annex B standard PSIP analysis											
OPM + Optical-to-RF + WiFi 5G + LTE 2.6G + 6 G RF input WiFi 5 GHz + LTE 2.6 GHz + 6 GHz RF input ATSC standard ISDB-T standard DVB-T/T2 standard DVB-S/S2, DSS and ACM/VCM standards DVB-C standard DVB-C standard V V V V V V V V V V V V V						0	0				
WiFi 5 GHz + LTE 2.6 GHz + 6 GHz RF input	•					_					
ATSC standard ISDB-T standard DVB-T/T2 standard V V V V V V V V V V V V V V V V V V V	·										
ISDB-T standard	WII 13 GHZ + ETE 2.0 GHZ + 0 GHZ KI IIIput										
DVB-T/T2 standard ✓	ATSC standard				✓		✓		✓		
DVB-S/S2, DSS and ACM/VCM standards ✓	ISDB-T standard										
DVB-C standard ✓											
DVB-C2 standard						✓					
QAM annex B standard					✓		✓		✓		
PSIP analysis ✓							,		,	✓	✓
		✓	V	✓		*	√	~	~		
United Capiton	Closed Caption				✓						
Olosed Capiton	Glosed Caption				,						
Soft carrying bag ✓ ✓ ✓ ✓ ✓ ✓ ✓ ✓ ✓ ✓	Soft carrying bag	✓	✓	✓	✓	✓	✓	✓	✓	✓	✓
Hard transport case ✓ ✓ ✓ ✓ ✓ ✓	Hard transport case	✓	✓	1	✓	1	✓				